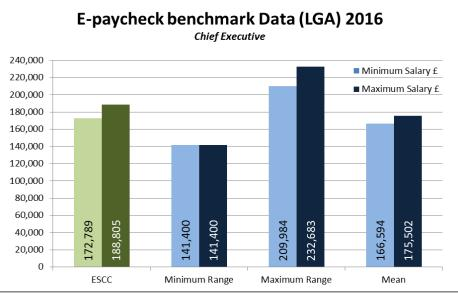
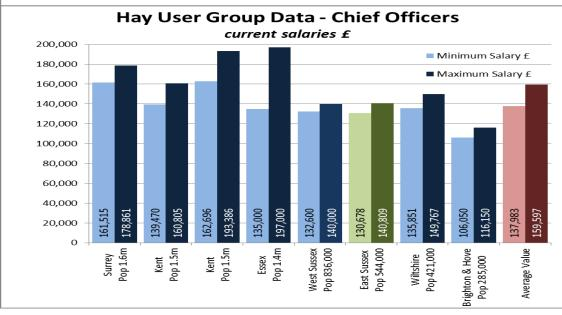
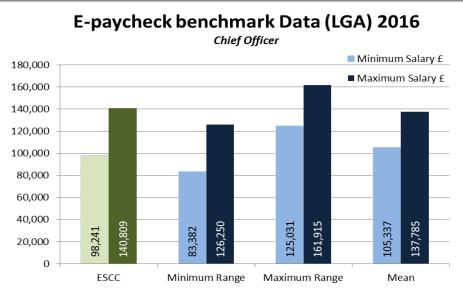
Chief Executive and Chief Officer Pay Benchmarking









Average pay:

Taken from Hay User Group Data

| Tier 1 | Lower Quartile (£) | Median (£) | Upper Quartile (£) | Tier 2 | Lower Quartile (£) | Median (£) | Upper Quartile (£) |
|----------------------|--------------------|------------|--------------------|--------------------|--------------------|------------|--------------------|
| Chief Executive | 188,805 | 190,000 | 195,000 | Chief Officer | 140,607 | 155,286 | 182,492 |
| ESCC Chief Executive | 176,793 | 180,797 | 184,801 | ESCC Chief Officer | 133,211 | 135,744 | 138,276 |